

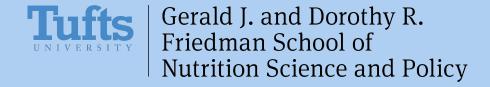
# FAMINE & FOOD CRISIS FORECASTING CENTER

**HACKATHON #2:YEMEN** 

Day 2: Hackathon Session

Springboard Grant – Tier I Sep 1, 2022 – August 31, 2023





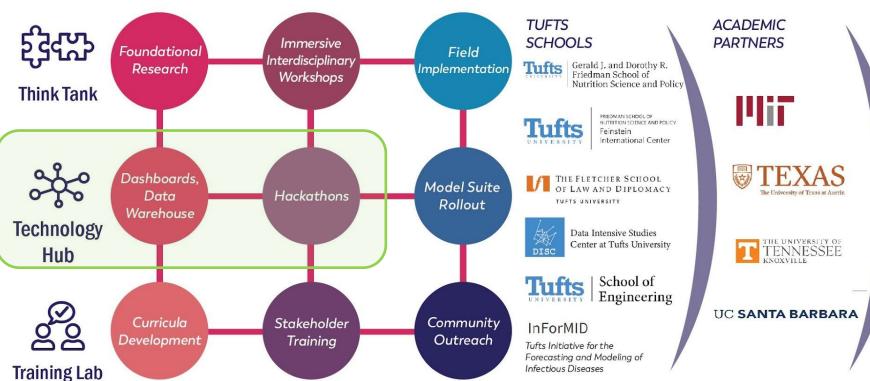
### WELCOME!

**ELENA N. NAUMOVA** 

PROFESSOR, NUTRITION EPIDEMIOLOGY & DATA SCIENCE

#### Design, Development, Testing, Implementation





#### **OUTREACH PARTNERS**


















Outreach & Broader Impact



# Project Team

Name (First, Last)	Role	Title Appointment	Dept	School
Elena Naumova	PI	Professor & Chair	NEDS	FSNSP
Paul Howe	PI	PoP & Director	FIC	FSNSP
Daniel Maxwell	Co-I	Prof & Director	FIC	FSNSP
Anastasia Marshak	Co-I	Assist Professor	FIC	FSNSP
Merry Fitzpatrick	Co-I	Assist Professor	FIC	FSNSP
Oxana Shevel	Co-I	Assoc Professor	Pol Sci Dept	A&S
Kyle Monahan	Consultant	Manager, Data Science Services	Tufts Technology Services	A&S
Kristin Lee	Consultant	Data Librarian	Tisch Library	A&S
Elise Warren	Consultant	Graphic Designer		
Bingjie Zhou	Support	PhD student	NEDS	FSNSP
Ash Venkat	Support	PhD student	NEDS/AFE	FSNSP

Design Team Members, Students/RAs, Communication Experts, DISC, Administrative Support

- Multi-disciplinary:
  - Humanitarian Aid
  - Political Science
  - Data Science
- > Multi-cultural
- Multi-generational
- > Team Science
  - vTeams
  - Knowledge transfer

# Tufts Hackathons

Hackhackhack - 2013



Generation Citizen: Civic Tech 2015 2016

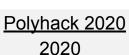


Tufts Polyhack 2017

2017

ID Hack 2018







2023

2021



2015

Polyhack 2015



Nurse Innovation Hackathon 2016



2018

**Dental Hack (ADEA)** 



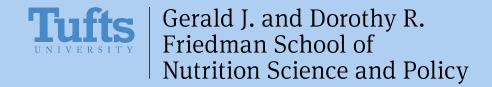
2019

Tufts Polyhack 2019



**Art Datathon** 





# Tips for Hackathon Success

BINGJIE ZHOU ANUSHKA SINGH KYLE MONAHAN DOCTORAL STUDENT, FRIEDMAN SCHOOL (NEDS)

MS STUDENT, SCHOOL OF ENGINEERING/GORDON INSTITUTE

MANAGER DATA SCIENCE SERVICES, TUFTS

### Timeline

#### Day 1: Kickoff at TNDS

 5-6 pm:TNDS closing remarks, introduction to hackathon (Behrakis Auditorium, Boston campus)

#### Day 2: Hacking session

- 9-9:30 am: Coffee and reintroductions (JCC Auditorium/Urdang 207)
- 9:30-10 am: Tips for hackathon success
- 10 am-12 pm: Hacking groups
- 12-1 pm:Working lunch
- I-4 pm: Hacking groups
- 4 pm: Closing and next steps
- 4-9 pm: Optional extra working time

#### **Day 3: Presentations**

- 9-9:30 am: Coffee (JCC Auditorium/Urdang 207)
- 9:30-11:30 am: Finalize presentations
- 12-1 pm:Working lunch
- I pm: Team presentations and closing remarks

### Website Overview

#### https://tuftsfaminehackathon.github.io

### **Teams**

We strive to create interdisciplinary, multicultural, and multigenerational teams for both in-person and remote Hackathon participants. Limited team changes may be accommodated, please contact us for any requests.

A list of teams for the hackathon is available here. Please confirm your participation preference (in-person or remote) by February 8, 2023.

# **FAQs**

#### How to stay in touch?

- Sign up for our Slack channel! Please sign up with your Tufts email so you can login.
- Sign up for the our elist, again using your Tufts email. Look out for emails from tuftshackathon@elist.tufts.edu if you have already signed up.
- If you haven't already, sign up for the Tufts Famine Forecasting Hackathon!

# I signed up for the Famine Forecasting Hackathon, but I have a time conflict. Can I still attend?

Yes. We strongly recommend you attend as many days as you can, as your skills build over each Hackathon, but we welcome all attendees.

SCHEDULE TEAMS DATASET VENUE CONTACT RESOURCES

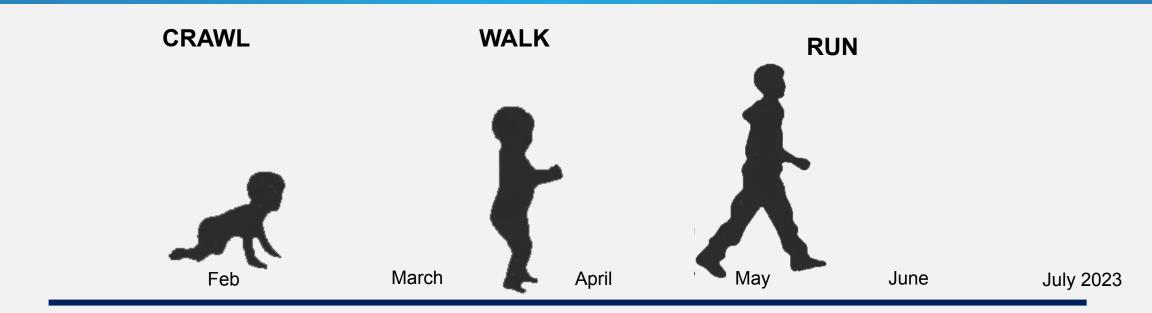
### **Dataset | Glossary**

The dataset for Hackathon #1 derives from the UNICEF Nutrition Cluster in Yemen and contains monthly measures of various nutrition indicators. Yemen is one of the few countries with protracted, ongoing food crises for which OCHA publishes routine nutrition monitoring data. Detailed OCHA reports and monthly updates can be viewed here.

The scientific exercises of the hackathon are:

- Develop a timeline of events relevant to team focus and period of the Yemen crisis (2016-present)
- Develop visualizations and summary tables of available and unavailable data in Yemen during the crisis period
- Create a merged dataset with available characteristics
- Perform preliminary quantitative analysis with the data (summary statistics, regression)

# Where you are going

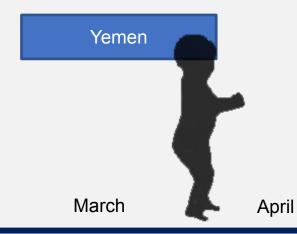




# Where you are going

Feb: First hackathon:

Learn to explore data, create our first dynamic maps.





Yemen

Feb



Mar: Second

hackathon: Create questions with impact. Develop, design, and deploy interactive dashboards, maps. Apply data science.

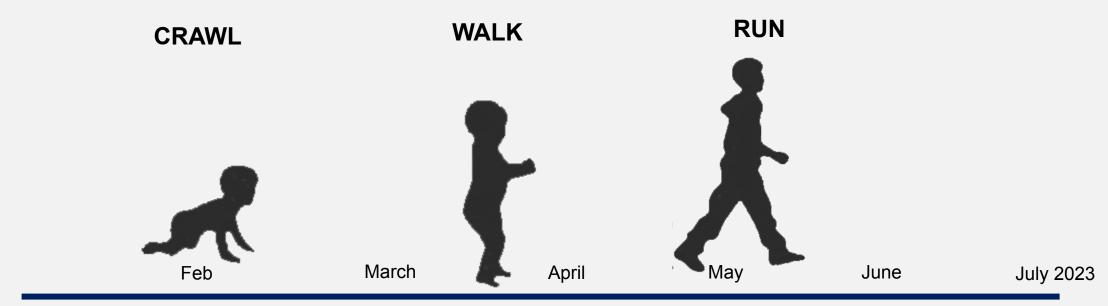
Ukraine

Yemen

South Sudan


June/July: Summary meeting to disseminate dashboards, hackathon materials, and review results.

# Where you are going



Developing *mastery* in...

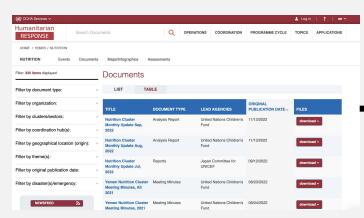
Geospatial time series famine data.



# Steps for hackathon two









- **Dashboards**
- Interactive maps
- An interactive map with video walkthrough
- Detailed documentation and timelines











# How do I access these software?

- The TTS Remote Lab (Adobe) provides access to graphic or data-intensive software such as Adobe Creative Cloud suite, GIS, ENVI, SAS,
   SketchUp Pro, etc
  - Access the TTS Remote Lab (Adobe) on a Windows Computer
  - Access the TTS Remote Lab (Adobe) on a Mac Computer
- The TTS Virtual Lab (VDI) provides access to general computing software and resources. No Adobe Creative Cloud suite, GIS, etc.

For inquiries regarding which remote solution is right for you, please contact DataLab-Support@elist.tufts.edu

#### How can I prepare for the hackathon?

You can just arrive, no need to prepare, however, be sure to check out the suggested pre-trainings if you want to enhance your technical skills!

- R
  - o Intro R
  - Data visualization in R
- Python
  - Intro to Python
  - Scientific Computing with Numpy
  - Getting started with Python Data Analysis
- Geospatial
  - Raster analysis & remote sensing data in Python
  - Geospatial Python analysis

### Code of conduct

### Guiding principles:

#### https://tuftsfaminehackathon.github.io/code-of-conduct/

- > No harassment, including personal attacks.
- No use of illegal/pirated content.
- No use of inappropriate imagery or content.
- Welcome to the Famine Forecasting Hackathon! We are a group of amazing, and still growing community of both hackers and individuals dedicated to better understanding famines and data around famines. We are glad you are here as one of us and welcome you!

**Code of Conduct** 

- No racist, sexist, cissexist, agist or otherwise oppressive behaviors or assumptions.
- No discrimination based on level of coding skills or knowledge of the context or content.
- We all have something to contribute.

### Basic rules of hackathons

#### Suggested rules:

- Keep an open mind.
- Allow others to contribute their experiences and background without judgement.
- Get to know your team, actively listen.
- Learn from each other.
- Don't be afraid to teach others what you know.
- Your teams are multi disciplinary take advantage of this diversity.


# Housekeeping

- Closing time of the JCC
- Access to accommodations
  - > Food
  - Water
  - > Bathrooms
- Tips for the hackathon
- Questions? Slack!
  - https://go.tufts.edu/tuftshackslack



# In-person support today

Kyle Monahan



Bingjie Zhou



Anushka Singh







Merry Fitzpatrick

&

Grace Wu Youshuang Hu

# Homework - Day 2

Before the next hackathon, please do the following:

> Fill out the Qualtrics form:

https://go.tufts.edu/hackathon2docs

Review the Dataset page on the website:

https://tuftsfaminehackathon.github.io/dataset/



# FAMINE & FOOD CRISIS FORECASTING CENTER

**HACKATHON #2:YEMEN** 

Homework